

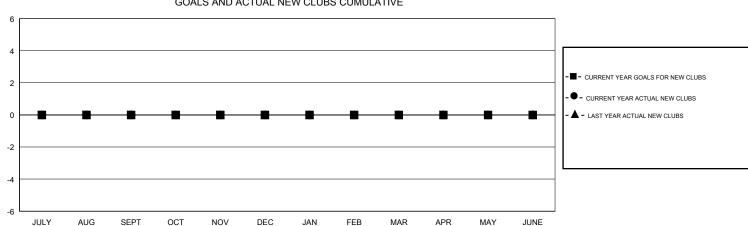
MONTHLY MEMBERSHIP PROGRESS REPORT

District 28 U

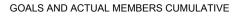
Results as of: 04/30/2018

GMT: WILLIAM PHILLIPI

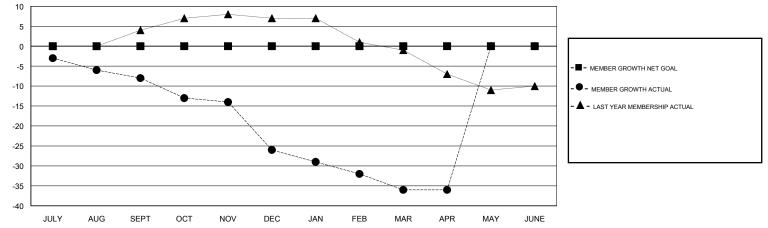
GMT: WILLIAM PHILLIPI			LOCATION UTAH				GMT CA
	Club)S		Members RESULTS FOR 2017-2018			
	RESULTS FOR	R 2017-2018					
QUARTER	NEW CLUB GOAL	NEW CLUBS	DROPPED CLUBS	QUARTER	MEMBER GROWTH NET GOAL	MEMBER GROWTH ACTUAL	DROPPED MEMBERS ACTUAL (including transfers)
JULY/AUG/SEPT	0	0	0	JULY/AUG/SEPT	0	7	14
OCT/NOV/DEC	0	0	1	OCT/NOV/DEC	0	4	21
JAN/FEB/MAR	0	0	0	JAN/FEB/MAR	0	6	14
APR/MAY/JUNE	0	0	0	APR/MAY/JUNE	0	3	3







76



DROPPED CLUBS: 1		10 CLUBS OF 31 ADDED 1 OR MORE NEW MEMBERS	GENDER DISTRIBUTION MALE 377 (74.07%) FEMALE 132 (25.93%)	
DROPPED MEMBERS			Women Percentage Fiscal Year Goal: 0%	
DECEASED	5	CLICK HERE FOR CUMULATIVE	TOTAL FAMILY UNIT MEMBERS	
CLUB CANCELLED 6 OTHER 41		MEMBERSHIP DATA	FAMILY MEMBERS PAYING HALF DUES	
TOTAL	52			